Mrs A Jones English Teacher & KS4 English Leader

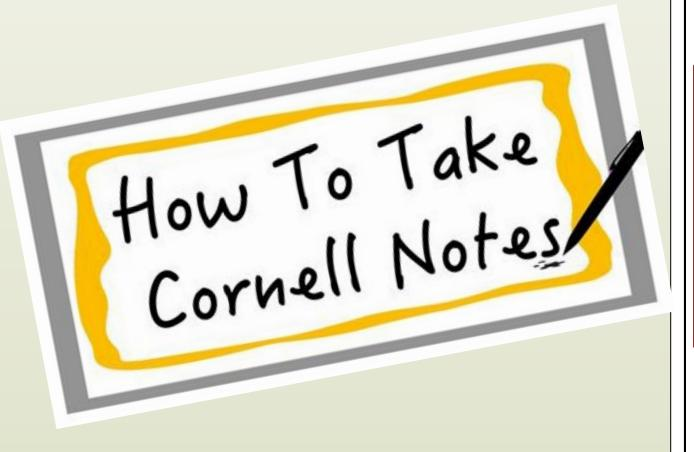


What Makes Cornell Note-Taking So Effective?

•Active summarizing. In order to summarize a topic, you need to have a certain level of understanding. This note-taking method prompts you to get there.

•Intentional note-taking. Cornell notes encourage mindfulness and focus when taking notes. You have to pull out key points and reflect on the material, instead of simply writing every little thing down.

•Revision-ready notes. When it comes time to revisit your notes, they're logically



Use this space to make your own notes after the lesson.

Use this space for your normal class notes.

Summary in your own words

Advantages

- Organized and systematic for recording and reviewing notes.
- Easy format for pulling out major concept and ideas.
- Simple and efficient.
- Saves time and effort.

What the

different sections

are for

Cues


- * Main ideas
- * Questions that connect points
- * Diagrams
- * Prompts to help you study

WHEN: After class during review

Notes

- * Record the lecture here, using
 - * Concise sentences
 - * Shorthand symbols
 - * Abbreviations
 - * Lists
- * Skip lots of space between points

WHEN: During class



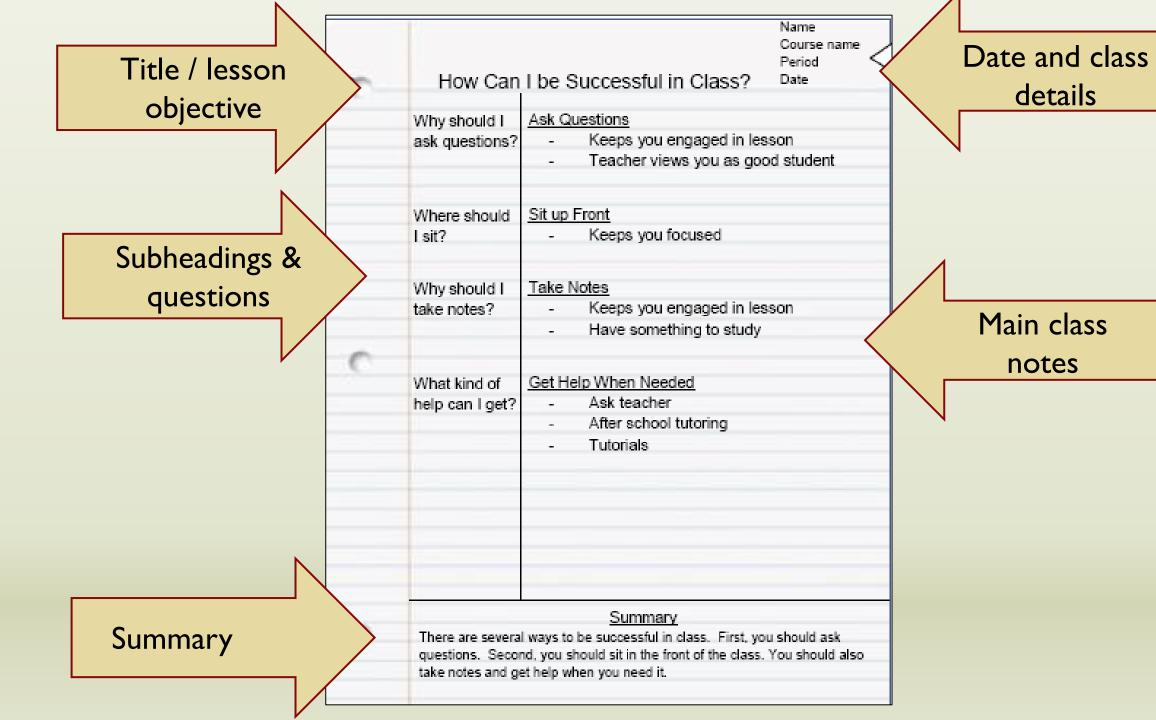
6 inches

Summary

WHEN: After class during review

- * Top level main ideas
- * For quick reference

-2



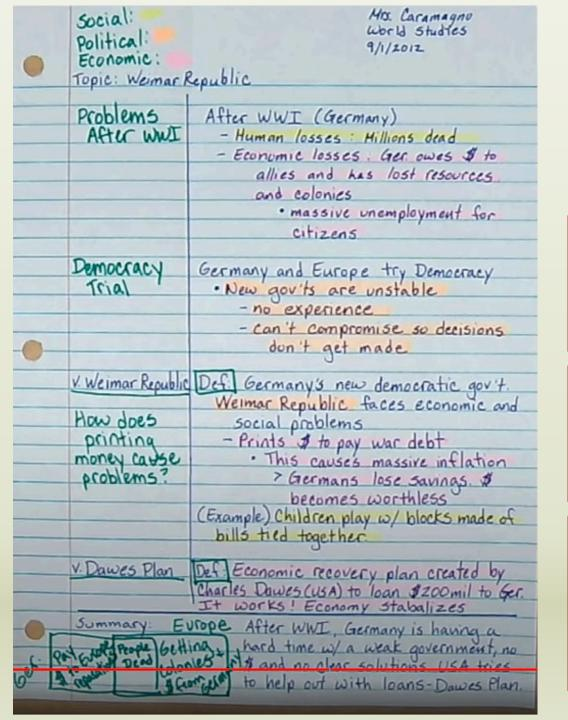
Professor John Hattie's work on 'Visible Learning' - 250+ Influences on Student Achievement



Key for rating

- Potential to considerably accelerate student achievement
- Potential to accelerate student achievement
- Likely to have positive impact on student achievement
- Likely to have small positive impact on student achievement
- Likely to have a negative impact on student achievement

Learning strategies		
Deliberate practice		0.79
Effort		0.77
Imagery		0.45
Interleaved practice		0.21
Mnemonics	•	0.76
Note taking	•	0.50
Outlining and transforming		0.66
Practice testing		0.87
Record keeping		0.52
Rehearsal and memorization		0.73
Spaced vs. mass practice		0.60
Strategy to integrate with prior knowledge	•	0.93
Study skills		0.46
Summarization	•	0.79
Teaching test taking and coaching	•	0.30
Time on task		0.49
Underlining and highlighting	•	0.50



How to use your Cornell

notes to revise

Cover up the notes section. Use the subheadings/prompt questions in the margins to test yourself on the notes.

Do the same as above, but covering up the margins section. This works well for revising terminology and dates.

Think of different categories that apply to your subject, e.g. exam tips, good vocabulary, important terminology, key quotations/ theorists, and colour-code your notes with these categories.

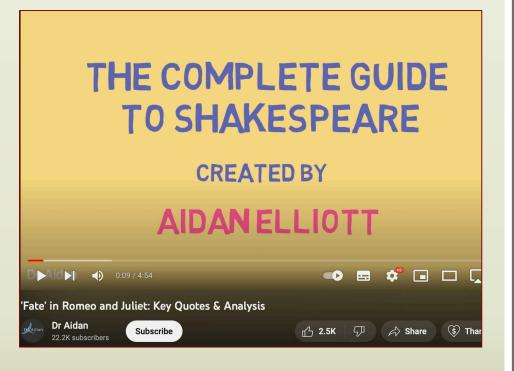
Now practice it yourself!

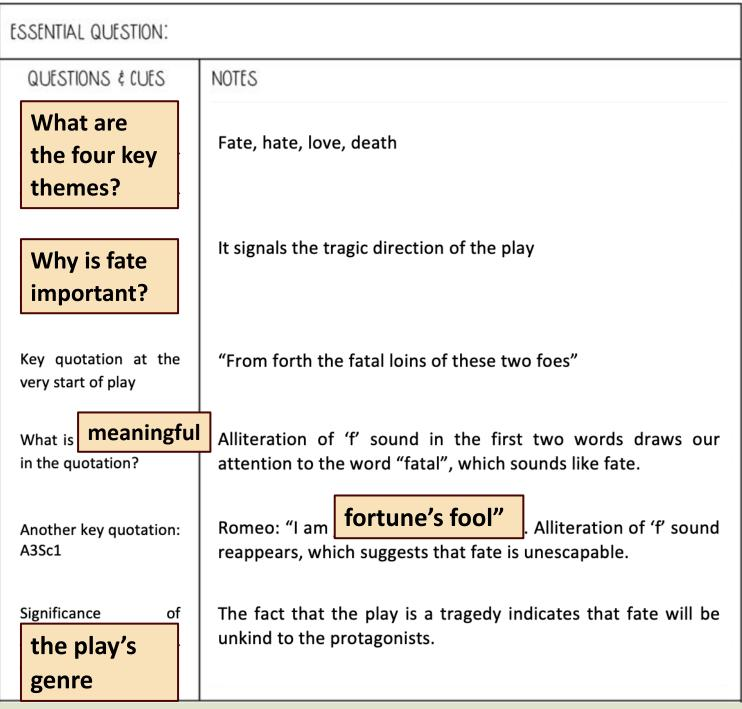


ESSENTIAL QUESTION: QUESTIONS & CUES NOTES Fate, hate, love, death It signals the tragic direction of the play Key quotation at the "From forth the fatal loins of these two foes" very start of play Alliteration of 'f' sound in the first two words draws our What is in the quotation? attention to the word "fatal", which sounds like fate. Another key quotation: ". Alliteration of 'f' sound A3Sc1 reappears, which suggests that fate is unescapable. Significance The fact that the play is a tragedy indicates that fate will be unkind to the protagonists. SUMMARU:

https://www.youtube.com/watch?v=ofX_ytQ4AcY

Completed Cornell notes





Categorising your Cornell notes

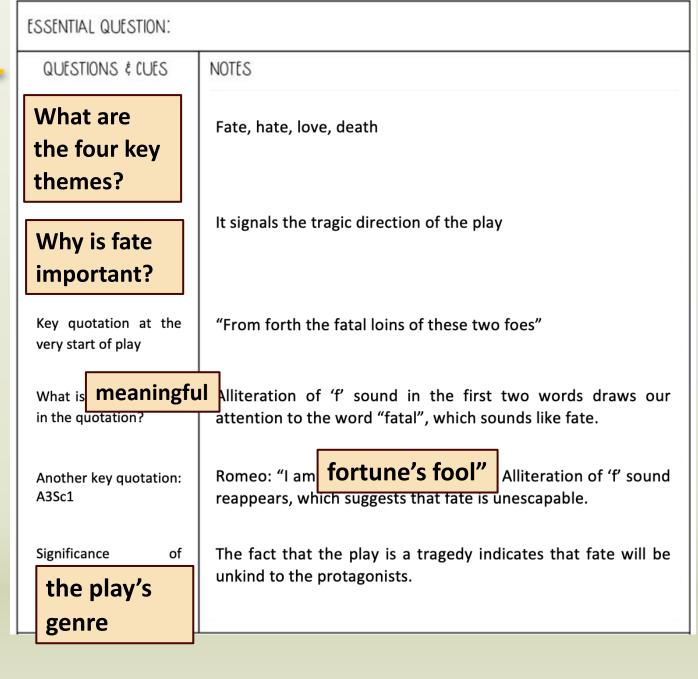
What categories could we use to group these notes on the theme of fate?

Ideas:

- ☐ Key quotations
- ☐ Useful vocabulary
- ☐ Meaningful ideas

Label your notes with these categories.

In what other subjects could you take Cornell notes?





TAKE
CORNELL NOTES